## JAMA | Original Investigation

# Effect of Long-term Vitamin D<sub>3</sub> Supplementation vs Placebo on Risk of Depression or Clinically Relevant Depressive Symptoms and on Change in Mood Scores A Randomized Clinical Trial

Olivia I. Okereke, MD, SM; Charles F. Reynolds III, MD; David Mischoulon, MD, PhD; Grace Chang, MD, MPH; Chirag M. Vyas, MBBS, MPH; Nancy R. Cook, ScD; Alison Weinberg, MA; Vadim Bubes, PhD; Trisha Copeland, MS, RD; Georgina Friedenberg, MPH; I-Min Lee, MBBS, ScD; Julie E. Buring, ScD; JoAnn E. Manson, MD, DrPH

**IMPORTANCE** Low levels of 25-hydroxyvitamin D have been associated with higher risk for depression later in life, but there have been few long-term, high-dose large-scale trials.

**OBJECTIVE** To test the effects of vitamin D<sub>3</sub> supplementation on late-life depression risk and mood scores.

**DESIGN, SETTING, AND PARTICIPANTS** There were 18 353 men and women aged 50 years or older in the VITAL-DEP (Vitamin D and Omega-3 Trial-Depression Endpoint Prevention) ancillary study to VITAL, a randomized clinical trial of cardiovascular disease and cancer prevention among 25 871 adults in the US. There were 16 657 at risk for incident depression (ie, no depression history) and 1696 at risk for recurrent depression (ie, depression history but no treatment for depression within the past 2 years). Randomization occurred from November 2011 through March 2014; randomized treatment ended on December 31, 2017, and this was the final date of follow-up.

**INTERVENTION** Randomized assignment in a 2 × 2 factorial design to vitamin  $D_3$  (2000 IU/d of cholecalciferol) and fish oil or placebo; 9181 were randomized to vitamin  $D_3$  and 9172 were randomized to matching placebo.

MAIN OUTCOMES AND MEASURES The primary outcomes were the risk of depression or clinically relevant depressive symptoms (total of incident and recurrent cases) and the mean difference in mood scores (8-item Patient Health Questionnaire depression scale [PHQ-8]; score range, O points [least symptoms] to 24 points [most symptoms]; the minimal clinically important difference for change in scores was 0.5 points).

**RESULTS** Among the 18 353 randomized participants (mean age, 67.5 [SD, 7.1] years; 49.2% women), the median treatment duration was 5.3 years and 90.5% completed the trial (93.5% among those alive at the end of the trial). Risk of depression or clinically relevant depressive symptoms was not significantly different between the vitamin D<sub>3</sub> group (609 depression or clinically relevant depressive symptom events; 12.9/1000 person-years) and the placebo group (625 depression or clinically relevant depressive symptom events; 13.3/1000 person-years) (hazard ratio, 0.97 [95% CI, 0.87 to 1.09]; P = .62); there were no significant differences between treatment groups for change in mood scores over time; mean change in PHQ-8 score was not significantly different from zero (mean difference for change in mood scores, 0.01 points [95% CI, -0.04 to 0.05 points]).

**CONCLUSIONS AND RELEVANCE** Among adults aged 50 years or older without clinically relevant depressive symptoms at baseline, treatment with vitamin  $D_3$  compared with placebo did not result in a statistically significant difference in the incidence and recurrence of depression or clinically relevant depressive symptoms or for change in mood scores over a median follow-up of 5.3 years. These findings do not support the use of vitamin  $D_3$  in adults to prevent depression.

TRIAL REGISTRATION Clinical Trials.gov Identifiers: NCT01169259 and NCT01696435

JAMA. 2020;324(5):471-480. doi:10.1001/jama.2020.10224

Supplemental content

+ CME Quiz at jamacmelookup.com and CME Questions page 506

Author Affiliations: Author affiliations are listed at the end of this article.

**Corresponding Author**: Olivia I. Okereke, MD, SM, Massachusetts General Hospital, One Bowdoin Square, 7th Floor, Boston, MA 02114 (olivia.okereke@mgh.harvard.edu). epression is a leading cause of disease burden and disability.<sup>1</sup> Depression is often undertreated in older persons,<sup>2</sup> who frequently experience residual symptoms even with treatment.<sup>3</sup> Thus, late-life depression prevention is a public health priority.<sup>4</sup> Observational data have shown associations between low levels of serum 25-hydroxyvitamin D and higher late-life depression risk<sup>5</sup>; and having a low level of 25-hydroxyvitamin D has been hypothesized to play a role in the etiology of seasonal affective disorder.<sup>6,7</sup> However, within a framework for the prevention of mental disorders,<sup>8</sup> it is uncertain whether supplementation with vitamin D<sub>3</sub> would benefit all persons (universal prevention), or only those at high risk due to subclinical symptoms (indicated prevention) or due to depression risk factors (selective prevention).

Thirteen randomized clinical trials (RCTs) have examined the effects of vitamin  $D_3$  supplementation on depression or mood during middle age or later in life<sup>9-13</sup> and all except one<sup>13</sup> reported null findings. Only 4 RCTs studied a dose of vitamin  $D_3$  that was 800 IU/d or greater for a duration of 12 months or longer; these RCTs included older participants with subthreshold affective symptoms, low levels of 25-hydroxyvitamin D, or key depression risk factors and none of the RCTs found any significant effects from vitamin  $D_3$ supplementation. No study to date has been large enough to examine vitamin  $D_3$  supplementation for the universal prevention of depression because testing this hypothesis requires thousands of participants per treatment group.<sup>14</sup>

Vitamin D and Omega-3 Trial-Depression Endpoint Prevention (VITAL-DEP) was an ancillary study to the VITAL (Vitamin D and Omega-3 Trial) parent trial and tested the effects of high-dose daily vitamin  $D_3$  supplementation on 5-year depression outcomes among 18 353 middle aged and older adults without depression at baseline.<sup>15</sup> The primary outcomes were the total risk of depression (total occurrence of both incident and recurrent cases) and the long-term trajectory of mood based on 6 annual assessments.

# Methods

## **Trial Protocol**

All participants provided written informed consent, and approvals for the parent VITAL trial and this study were obtained from the institutional review board of Brigham and Women's Hospital. The VITAL study agents received Investigational New Drug Approval from the US Food and Drug Administration. An independent data and safety monitoring board regularly reviewed data on end points and adverse events. The study protocol and statistical analysis plan appear in Supplement 1.

## Participants

The parent trial was a double-blind placebo-controlled RCT testing the effects of vitamin  $D_3$  and fish oil supplementation on the prevention of incident cancer and cardiovascular disease.<sup>16</sup> In the parent trial, 25 871 men aged 50 years or older and women aged 55 years or older were randomized between November 2011 and March 2014 to receive vitamin  $D_3$  (2000 IU/d of cholecalciferol) and fish oil (Omacor; a 1 g/d capsule containing 840 mg

## **Key Points**

**Question** Can long-term supplementation with vitamin D<sub>3</sub> prevent depression in the general adult population?

**Findings** In this randomized clinical trial that included 18 353 adults aged 50 years or older without depression or clinically relevant depressive symptoms at baseline, vitamin  $D_3$ supplementation compared with placebo did not result in statistically significant differences in the incidence and recurrence of depression or clinically relevant depressive symptoms (hazard ratio, 0.97) or for change in mood scores over a 5-year treatment period.

Meaning These findings do not support the use of vitamin  $D_3$  in adults to prevent depression.

of omega-3 fatty acids as 465 mg of eicosapentaenoic acid and 375 mg of docosahexaenoic acid) or matching placebos in a 2 × 2 factorial design. Randomization was computer-generated within sex, race, and 5-year age groups in block sizes of 8.

Baseline serum samples were collected in 16 956 participants. Achieving a racially and ethnically diverse sample was a goal in the parent trial given the higher prevalence of low levels of 25-hydroxyvitamin D among Black persons and darkerskinned persons. Participants self-reported race/ethnicity on the study questionnaire by selecting categorical responses for race and ethnicity. Additional details have been published.<sup>16</sup>

#### **Exclusion Criteria**

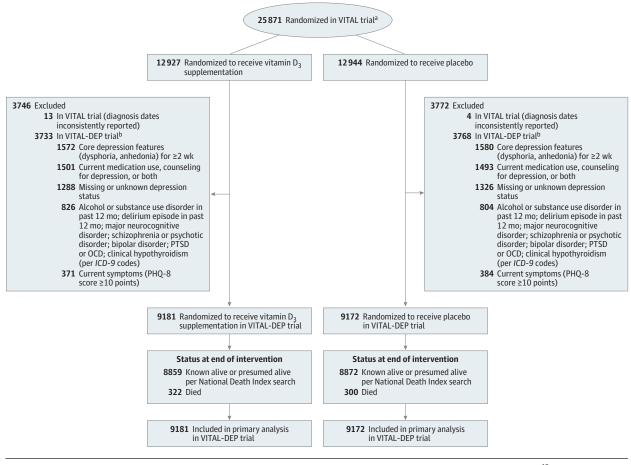
The exclusion criteria of the VITAL trial were: a history of cancer or cardiovascular disease; supplemental vitamin  $D_3$  intake greater than 800 IU/d; supplemental calcium intake greater than 1200 mg/d; fish oil supplementation; a history of kidney failure, hypercalcemia, hypoparathyroidism or hyperparathyroidism, cirrhosis, or granulomatous disease; being allergic to soy, fish, or other seafood; and a history of any other conditions precluding participation.

The following list contains the additional exclusion criteria for this ancillary study: presence of clinically relevant depressive symptoms (8-item Patient Health Questionnaire depression scale [PHQ-8] score  $\geq$ 10 points); had core features of depression (anhedonia or dysphoric mood) for 2 or more weeks within the past 2 years; currently receiving treatment for depression; had alcohol or substance use disorder within the past year; and having schizophrenia or psychotic disorder, bipolar disorder, or another major psychiatric or neurological condition.<sup>15</sup> After exclusions, there were 18 353 individuals who remained eligible (**Figure 1**).<sup>16</sup>

## **Follow-up Procedures**

Parent trial participants were followed up annually via mailed questionnaires to update information on major illnesses or adverse events, health and lifestyle factors, and study adherence. Follow-up continued until the end of randomized treatment on December 31, 2017, for a median treatment duration of 5.3 years (interquartile range, 5.0-5.7 years); total follow-up and study pill adherence rates (ie, taking at least two-thirds of

### Figure 1. Flow of Participants in the VITAL-DEP Ancillary Study to the VITAL Trial



*ICD-9* indicates *International Classification of Diseases, Ninth Revision;* OCD, obsessive-compulsive disorder; PHQ-8, 8-item Patient Health Questionnaire depression scale; PTSD, posttraumatic stress disorder; VITAL, Vitamin D and Omega-3 Trial; VITAL-DEP, Vitamin D and Omega-3 Trial-Depression Endpoint Prevention. <sup>a</sup> The flow diagram for the VITAL trial has been published.<sup>16</sup> <sup>b</sup> Individuals could have met more than 1 exclusion criteria.

pills as assigned) were high; serum levels of 25-hydroxyvitamin D before and after randomization were measured among a subset of participants and confirmed expected changes with vitamin  $D_3$  supplementation vs placebo.<sup>16</sup> Participants randomized during the later years of the parent trial did not complete the maximum of 5 postbaseline annual questionnaires. The number of participants who received 5-year questionnaires was lower than for the earlier follow-up waves, but did not differ between treatment groups.

#### Outcomes

The 2 primary outcomes of this study were risk of depression or clinically relevant depressive symptoms and longitudinal mood scores. A depression event (defined as depression or clinically relevant depressive symptoms) was a new selfreport of depression diagnosed by a physician or clinician, new treatment (medication, counseling, or both) for depression, or presence of clinically relevant depressive symptoms (PHQ-8 score ≥10 points) on annual questionnaires. This PHQ-8 cutoff has been validated for a major depressive episode<sup>17</sup> and this definition of a depression event has yielded prevalence and incidence rates similar to those determined using structured, in-person methods.  $^{\rm 18}$ 

In-person psychiatric diagnostic interviews were also conducted and used for validation among a subset of 1054 participants at the Clinical and Translational Science Center (CTSC) in Boston, Massachusetts (Supplement 2). Incident cases arose from among those without current symptoms and without a history of clinically significant depressive symptoms, diagnosis of depression, or treatment for depression. Recurrent cases were defined as those with a history of depression, but currently without clinically relevant symptoms of depression and had not received treatment for depression within the past 2 years. No double counting of cases (incident cases that recurred during subsequent follow-up) was permitted.

Depression event dates were the questionnaire return date or month and year of diagnosis if separately reported by the participants. If participants could be classified by more than 1 method, the earlier date was used. An end points committee determined diagnosis and depression event dates for cases with conflicting reports. Safety procedures included sending letters to participants with elevated PHQ-8 scores (Supplement 2).<sup>15</sup>

Table	I. Charac	teristics o	f Participa	nts at Bas	eline
-------	-----------	-------------	-------------	------------	-------

	No. (%) of particip	ants <sup>a</sup>
Characteristic	Vitamin D <sub>3</sub> (n = 9181)	Placebo (n = 9172)
Age, mean (SD), y		
Age group, y		
50-54	319 (3.5)	333 (3.6)
55-64	2967 (32.3)	2998 (32.7)
65-74	4630 (50.4)	4601 (50.2)
≥75	1265 (13.8)	1240 (13.5)
Sex		
Men	4641 (50.6)	4689 (51.1)
Women	4540 (49.5)	4483 (48.9)
Self-reported race/ethnicity	(n = 8999)	(n = 8990)
Non-Hispanic White	6552 (72.8)	6545 (72.8)
Black	1705 (19.0)	1702 (18.9)
Hispanic (not Black)		
Asian/Pacific Islander	144 (1.6)	150 (1.7)
Native American/Alaskan Native	78 (0.9)	72 (0.8)
Other <sup>b</sup>	158 (1.8)	175 (2.0)
Body mass index <sup>c</sup>	(n = 8967)	(n = 8952)
<25	2914 (32.5)	2929 (32.7)
25-<30	3628 (40.5)	3615 (40.4)
≥30	2425 (27.0)	2408 (26.9)
Charlson Comorbidity Index, <sup>d</sup> points		
0	7744 (84.4)	7796 (85.0)
1	1234 (13.4)	1171 (12.8)
≥2	203 (2.2)	205 (2.2)
Serum 25-hydroxyvitamin D level, mean (SD), ng/mL	(n = 5739)	(n = 5678)
<20	630 (11.0)	698 (12.3)
≥20	5109 (89.0)	4980 (87.7)
Supplemental vitamin $\rm D_3$ use^e	4076 (44.4)	4054 (44.2)
Physical activity level, median (IQR), MET h/wk		
Geographic region	(n = 9181)	(n = 9171)
Southeast	2484 (27.1)	2547 (27.8)
Northeast	2528 (27.5)	2475 (27.0)
West	2139 (23.3)	2149 (23.4)
Midwest	2030 (22.1)	2000 (21.8)
Randomization in VITAL-DEP trial		
Fish oil	4608 (50.2)	4563 (49.8)
Fish oil placebo	4573 (49.8)	4609 (50.3)

Abbreviations: IQR, interquartile range; MET, metabolic equivalent task; VITAL-DEP, Vitamin D and Omega-3 Trial-Depression Endpoint Prevention. SI conversion factor: To convert 25-hydroxyvitamin D to nmol/L, multiply by 2.5.

- <sup>a</sup> Unless otherwise indicated. The percentages may not sum to 100 because of rounding.
- <sup>b</sup> Includes multiple or unspecified race/ethnicity.
- <sup>c</sup> Calculated as weight in kilograms divided by height in meters squared.
- <sup>d</sup> A weighted comorbidity score derived from the sum of the scores for each of several major medical comorbid conditions.
- <sup>e</sup> Restricted to 800 IU/d or less from all sources combined (individual supplements and multivitamins).

Longitudinal mood scores were ascertained with the PHQ-8 on 6 annual questionnaires. The PHQ-8 score range is 0 points (least symptoms) to 24 points (most symptoms) and higher scores indicate worse mood. The minimal clinically important difference for change in PHQ-8 scores was 0.5 points based on clinical literature (Supplement 1). The primary aim as listed in the original protocol was to test the effects of vitamin  $D_3$  and fish oil (omega-3 fatty acids) compared with placebos on the primary outcomes (Supplement 1).

Other prespecified secondary aims were to determine the: (1) effects of vitamin  $D_3$  among Black adults; (2) effects of both agents for selective and indicated prevention in the CTSC subset; (3) associations between baseline biochemical levels of both nutrients and the primary outcomes; and (4) modification of the effects of each agent on the primary outcomes by: age, sex, baseline biochemical nutrient levels, baseline dietary intakes, baseline medical comorbidities, geographic region (for vitamin  $D_3$ ), physical activity level (for vitamin  $D_3$ ), and fish oil. The outcome results from the CTSC subset and for the effects of fish oil are not reported in this article.

## **Statistical Analyses**

## Primary Analyses

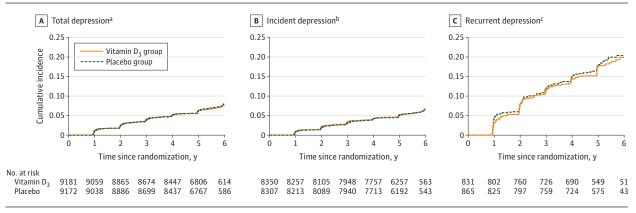
The study was designed to have power of 85% or greater to detect an observed hazard ratio (HR) of 0.85 for depression or clinically relevant depressive symptoms. Power was greater than 99% to detect the minimal clinically important difference for change in longitudinal mood scores. All 18 353 participant outcomes were analyzed according to their randomization groups. In examining the first primary outcome, risk of depression or clinically relevant depressive symptoms, participants were followed up until the occurrence of the end point, death, or the end of the trial, whichever came first. Cumulative incidence curves were used to compare the occurrence of depression or clinically relevant depressive symptoms in the vitamin D<sub>3</sub> and placebo groups. Cox proportional hazards models were used to estimate HRs and 95% CIs for vitamin D<sub>3</sub> vs placebo, adjusting for age, sex, and fish oil (the other randomized agent). The proportional hazards assumption was confirmed analytically using both the Kolmogorov-type supremum test and the timedependent covariate model, which tested the significance of the treatment  $\times \log$  of follow-up time interaction.

In examining mood scores over time, general linear models of response profiles were used to estimate the means that were adjusted for the design variables and time was modeled as an indicator variable; this approach uses all available responses and can handle missing outcome data, which were assumed to be missing at random.<sup>19</sup> Models estimated the mean differences in PHQ-8 scores at baseline and the mean differences for change in PHQ-8 scores after baseline; the mean difference between treatment groups for change in PHQ-8 scores was estimated using a time × treatment interaction. Models were fitted using the maximum likelihood and the correlations within participants were modeled using an unstructured covariance pattern; and statistical tests used the Wald test.<sup>19</sup> Because results from the 2 primary outcomes could differ, we included plans to guide interpretation (see below and Supplement 1).

## Secondary Analyses

First, incident and recurrent depression or clinically relevant depressive symptoms were addressed separately as secondary





Panels B and C are provided to illustrate the cumulative incidence curves for incidence and recurrence separately from the total (panel A).

<sup>a</sup> Sum of incidence and recurrence of depression or clinically relevant

depressive symptoms. This is the primary outcome.

<sup>b</sup> Among the 16 657 participants without a history of depression at baseline. This is a secondary outcome.

<sup>c</sup> Among the 1696 participants with a history of depression at baseline who were not receiving treatment within the past 2 years. This is a secondary outcome.

outcomes. Second, the prespecified secondary analyses addressed whether outcomes differed across subgroups selected a priori based on biological relevance or prior evidence of importance in depression risk and included: age, sex, race, baseline 25-hydroxyvitamin D level, Charlson Comorbidity Index, baseline vitamin D<sub>3</sub> intake, physical activity, geographic region, and fish oil, given the plausible synergistic effects of vitamin D<sub>3</sub> and fish oil.<sup>15</sup> Third, a separate analysis addressed the potential influence of initiating treatment with antidepressants during follow-up on the observed effect of vitamin D<sub>3</sub> on mood scores; this analysis did not apply to risk of depression or clinically relevant depressive symptoms because initiation of treatment with antidepressants was part of the depression event definition. Fourth, the analyses of the effects of vitamin D<sub>3</sub> on risk of depression or clinically relevant depressive symptoms were repeated with censoring at nonadherence (ie, participant stopped taking at least two-thirds of vitamin D<sub>3</sub> study pills or took outside supplements exceeding permitted amounts).

#### Nonprespecified and Post Hoc Analyses

First, body mass index (BMI; calculated as weight in kilograms divided by height in meters squared) was included in the subgroup analyses because the parent trial recently reported a significant interaction between supplemental vitamin  $D_3$  and BMI for cancer risk<sup>16</sup> and because BMI has been associated with both 25-hydroxyvitamin D levels and depression risk.<sup>20,21</sup>

Second, because the effects of vitamin  $D_3$  on total PHQ-8 score may not reflect the effects on specific depressive features (eg, anhedonia, sadness, sleep difficulty, concentration problems), a post hoc analysis addressed the effects of vitamin  $D_3$  on item-level symptoms. Item-level symptom burden was denoted by report of experiencing the symptom "more than half the days" or "nearly every day" on the PHQ-8. The analyses were performed using repeated-measures logistic regression with binomial distribution, logit as the link function, and the exchangeable correlation structure to estimate the mean effect of vitamin  $D_3$  on change in likelihood of itemlevel symptom burden over the follow-up period. Third, an alternative approach using repeated-measures negative binomial regression was considered for modeling the effect of vitamin D<sub>3</sub> vs placebo on change in PHQ-8 scores, which tend to be skewed to the right. Fourth, post hoc sensitivity analyses addressed: the robustness of the findings with additional censoring at follow-up for the development of a cardiovascular disease or cancer end point; adjustment for cardiovascular disease and cancer as time-updated covariates; Fine-Gray analyses that treated death from any cause as a competing rather than censoring event<sup>22</sup>; repeating the response profiles analysis of mood scores with omission of PHQ-8 values from the year 5 follow-up questionnaire; and censoring PHQ-8 scores at receipt of a safety letter for elevated mood score.

#### Changes to the Study Protocol

Differences between the initial statistical analysis plan and the published protocol<sup>15</sup> and this report are presented in detail in Supplement 2 (eMethods). The first change was made to ensure adequate sample size and robust minority participation; target enrollment in the parent trial was increased (from n = 20 000 to n = 26 000) and the minimum age for eligibility was modified from aged 60 years or older for men and aged 65 years or older for women to aged 50 years or older for men and aged 55 years or older for women. Second, Centers for Medicare & Medicaid Services data were not used to supplement depression follow-up information or to determine past 2-year psychiatric hospitalization at baseline because linkage was unavailable for nearly one-third of participants. Third, additional resources enabled 2 additional occasions for administration of the PHQ-8 and for an increased number of participants in whom baseline serum levels of 25-hydroxyvitamin D and fatty acids were assayed. Fourth, the effects of the fish oil and the results from the CTSC analysis are not reported in this article.

Statistical analyses were performed using SAS version 9.4 (SAS Institute Inc). Two-sided tests with an a level of .025 were used to account for the 2 primary outcomes. Because of the potential for type I error due to multiple comparisons, findings for the secondary analyses should be interpreted as exploratory.

	Vitamin D <sub>3</sub>		Placebo				
	No. of participants	Adjusted mean PHQ-8 score (95% CI) <sup>a</sup>	No. of participants	Adjusted mean PHQ-8 score (95% Cl) <sup>a</sup>	Between-group difference for mean change in PHQ-8 score (95% CI) <sup>b</sup>	P value	P for interaction <sup>c</sup>
At baseline	9181	1.08 (1.05 to 1.11)	9172	1.13 (1.09 to 1.16)			
1 y vs baseline	8534	0.03 (-0.01 to 0.07)	8486	0.03 (0 to 0.07)	-0.01 (-0.06 to 0.05)	.84	
2 y vs baseline	8381	0.07 (0.03 to 0.11)	8344	0.04 (0 to 0.08)	0.03 (-0.03 to 0.08)	.35	
3 y vs baseline	8176	0.09 (0.05 to 0.13)	8112	0.07 (0.03 to 0.12)	0.01 (-0.04 to 0.07)	.63	.71
4 y vs baseline	7763	0.06 (0.02 to 0.10)	7603	0.07 (0.03 to 0.11)	-0.01 (-0.07 to 0.05)	.73	
5 y vs baseline	5316	0.20 (0.15 to 0.25)	5231	0.16 (0.11 to 0.22)	0.03 (-0.04 to 0.10)	.40	
Overall	9181		9172		0.01 (-0.04 to 0.05) <sup>d</sup>	.72	
<sup>a</sup> From general linear mod variables; models were c model used all available missing at random.	lels of response profiles t controlled for age, sex, an responses and can handl	From general linear models of response profiles to estimate the means, with time modeled as indicator variables; models were controlled for age, sex, and fish oil randomization group. The repeated-measures model used all available responses and can handle missing outcome data, which were assumed to be missing at random.	iodeled as indicator e repeated-measures re assumed to be	<ul> <li>Calculated using 5 deg</li> <li><sup>d</sup> Averaged across all fo</li> <li>data to the repeated-</li> </ul>	<sup>c</sup> Calculated using 5 degrees of freedom for the treatment × time interaction term in the model. <sup>d</sup> Averaged across all follow-up years (1-5 years) from the repeated-measures model; all participants contributed data to the repeated-measures analysis at 1 or more times.	tion term in the ures model; all p	model. articipants contributed

Effect of Vitamin D<sub>3</sub> Supplementation vs Placebo on Risk of Depression or Relevant Depressive Symptoms

## Results

## **Baseline Characteristics**

Among the 18 353 participants, 9181 were randomized to vitamin  $D_3$  and 9172 were randomized to placebo (Figure 1); 90.5% completed the trial (93.5% among those alive at the end of trial) with a median follow-up of 5.3 years. The baseline characteristics were well balanced between treatment groups (Table 1 and Supplement 2) and were similar to those among the 25 871 participants in the parent trial. The mean age of participants was 67.5 [SD, 7.1] years, women comprised 49% of the sample, and 27% were minorities, including 19% Black participants. The mean 25-hydroxyvitamin D level was 31.1 ng/mL and 11.6% of participants had levels lower than 20 mg/mL. Additional characteristics are provided in eTable 1 in Supplement 2. The percentages of those eligible for the depression incidence and recurrence analyses were similar by treatment group: 90.9% (8350/9181) and 9.1% (831/9181), respectively, in the vitamin D<sub>3</sub> group and 90.6% (8307/9172) and 9.4% (865/ 9172) in the placebo group (Supplement 2).

## **Primary Outcomes**

There were 609 cases of depression or clinically relevant depressive symptoms (incident and recurrent) in the vitamin  $D_3$  group (12.9/1000 person-years) and 625 cases in the placebo group (13.3/1000 person-years). The adjusted HR was 0.97 (95% CI, 0.87 to 1.09; P = .62). Cumulative incidence curves showed lack of separation between treatment groups over the entire follow-up (**Figure 2**). The mean difference for change between treatment groups in PHQ-8 scores was not significantly different from 0 over the entire follow-up (0.01 points; 95% CI, -0.04 to 0.05 points) or at any time point during follow-up (**Table 2** and **Figure 3**).

### Secondary Outcomes

There were 459 incident depression cases in the vitamin D<sub>2</sub> group (10.7/1000 person-years) and 461 incident depression cases in the placebo group (10.8/1000 person-years); there were 150 recurrent depression cases in the vitamin  $D_3$  group (37.6/1000 person-years) and 164 recurrent depression cases in the placebo group (39.3/1000 person-years). There were no significant differences between groups in risk of incident (HR, 0.99; 95% CI, 0.87-1.13) or recurrent (HR, 0.95; 95% CI, 0.76-1.19) depression or clinically relevant depressive symptoms (Figure 4). There were no significant differences in the effects of vitamin D<sub>3</sub> on risk of depression or clinically relevant depressive symptoms among subgroups (Figure 4), including the fish oil group vs the fish oil placebo group; tests of interaction were not significant. There were also no significant variations by subgroups in the effect of vitamin D<sub>3</sub> on mean differences for change in mood scores (eTable 2 in Supplement 2). Adherence with study pills was 90% or greater in both treatment groups at all assessments (Supplement 2). Findings from the sensitivity analyses were consistent with the primary analyses. There were no significant differences between treatment groups in the models for change in mood scores with censoring at initiation of antidepressants

Table 2. Adjusted Mean Scores for the 8-Item Patient Health Questionnaire Depression Scale (PHQ-8) at Each Year Since Randomization Compared With Baseline

<sup>b</sup> From the repeated-measures model (primary outcome)

Effect of Vitamin D<sub>3</sub> Supplementation vs Placebo on Risk of Depression or Relevant Depressive Symptoms

Original Investigation Research

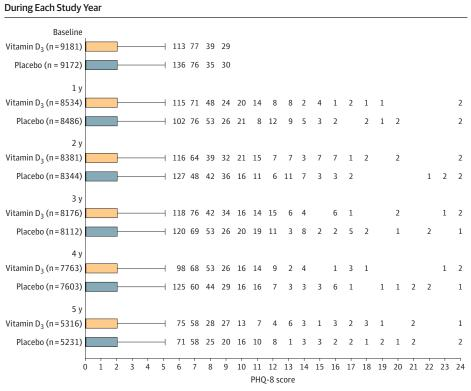


Figure 3. Box Plots of Crude Scores for the 8-Item Patient Health Questionnaire Depression Scale (PHQ-8) During Each Study Year

or with censoring at study pill adherence of less than twothirds (eTables 3-5 in Supplement 2).

## Nonprespecified and Post Hoc Outcomes

There were no significant differences in risk of depression or clinically relevant depressive symptoms with censoring at the development of cardiovascular disease or cancer, when adjusting for cardiovascular disease or cancer as time-varying covariates, or when using Fine-Gray competing risk models (eTables 6-8 in Supplement 2). The repeated-measures negative binomial regression models identified no significant difference between groups for change in mood scores (eTable 9 in Supplement 2). Additional results and findings from nonprespecified and post hoc analyses appear in eTables 10-15 and in the eFigure in Supplement 2.

## Discussion

In this study of 18 353 adults aged 50 years or older without depression or clinically relevant depressive symptoms at baseline, treatment with vitamin  $D_3$  compared with placebo did not result in a statistically significant difference in the incidence and recurrence of depression or clinically relevant depressive symptoms or for change in mood scores over a median follow-up of 5.3 years. The findings do not support a role for supplemental vitamin  $D_3$  in depression prevention among adults.

The null results from this study contrasted with favorable results from observational studies. For example, a recent meta-analysis<sup>5</sup> indicated each 10-ng/mL increment in

serum level of 25-hydroxyvitamin D was associated with a pooled HR of 0.88 (95% CI, 0.78-0.99) for depression (defined as a clinical diagnosis or presence of symptoms above a validated cutoff on a rating scale) among 16 287 adults aged 50 years or older (1157 cases). Among 11 417 adults (765 cases) with data on 25-hydroxyvitamin D levels in this study, there was no statistically significant association of a low level of 25-hydroxyvitamin D (<20 ng/mL) or a continuous level with risk of depression or clinically relevant depressive symptoms (eTables 14a-14b in Supplement 2); however, power in this post hoc analysis to detect modest effects (eg, HR reductions of 10%-15%) was limited. In these post hoc analyses, although 25-hydroxyvitamin D levels were significantly associated with initial mood scores, there were no significant associations between baseline levels of 25-hydroxyvitamin D and subsequent changes in mood scores (eTable 14c in Supplement 2). Even though higher levels of 25-hydroxyvitamin D have been associated with better mood outcomes in observational designs, we did not observe better outcomes with vitamin D<sub>3</sub> supplementation in a rigorous experimental setting. The results from this study were consistent with evidence of lack of benefit in smaller-scale shorter-term trials.<sup>9-11</sup> However, most prior studies did not address depression risk as a primary outcome or use validated depression measures. Nevertheless, even among RCTs that featured doses of 800 IU/d or greater of vitamin  $D_3$  and 12 months or longer of treatment, no benefits were observed for late-life mental health or wellbeing measures.<sup>9,10,23</sup> A recent RCT that included 1025 middleaged and older adults at high-risk for depression randomized to 12-month supplementation with a multinutrient agent

## Figure 4. Primary, Secondary, and Nonprespecified and Post Hoc Outcomes

	Vitamin D <sub>3</sub>		Placebo					
	No. of events/ No. of	Case rate/ 1000 person-	No. of events/ No. of	Case rate/ 1000 person-	Hazard ratio		vors	P value (P for interaction
Dutcomes	participants	years	participants	years	(95% CI) <sup>a</sup>	vitamin D <sub>3</sub> pla	acebo	for subgroups
Primary outcome								
Total depression <sup>b</sup>	609/9181	12.9	625/9172	13.3	0.97 (0.87-1.09)			.62
Secondary outcomes								
Incident depression <sup>c</sup>	459/8350	10.7	461/8307	10.8	0.99 (0.87-1.13)			.88
Recurrent depression <sup>d</sup>	150/831	37.6	164/865	39.3	0.95 (0.76-1.19)		_	.67
Subgroup analyses								
Sex								
Women	326/4540	14.1	360/4483	15.8	0.89 (0.77-1.04)			.10
Men	283/4641	11.8	265/4689	10.9	1.08 (0.91-1.28)			
Age group, y								
50-64	214/3286	13.0	242/3331	14.5	0.89 (0.74-1.07)			
65-74	308/4630	12.8	290/4601	12.1	1.05 (0.90-1.24)		_	.53
≥75	87/1265	13.5	93/1240	14.7	0.92 (0.69-1.23)			
Self-reported race/ethni	city							
Non-Hispanic White	415/6552	12.3	412/6545	12.2	1.00 (0.88-1.15)	-		
Black	132/1705	15.7	129/1702	15.2	1.03 (0.81-1.31)			.29
Other <sup>e</sup>	51/742	13.2	67/743	17.4	0.76 (0.53-1.10) —			
Baseline 25-hydroxyvita	min D level, ng/mL							
<20	49/630	15.4	44/698	12.3	1.25 (0.84-1.89)		-	.13
≥20	323/5109	12.1	349/4980	13.5	0.89 (0.77-1.04)			.15
Charlson Comorbidity In	dex, points							
0	451/7744	11.3	478/7796	11.9	0.95 (0.84-1.08)			
1	130/1234	21.2	118/1171	20.3	1.04 (0.81-1.33)			.63
≥2	28/203	28.0	29/205	28.8	1.00 (0.60-1.69)			
Baseline supplemental v	itamin D <sub>3</sub> use <sup>f</sup>							
No	374/5105	14.4	358/5118	13.7	1.06 (0.91-1.22)		_	.09
Yes	235/4076	11.1	267/4054	12.8	0.87 (0.73-1.04)			.09
Physical activity level, M	ET h/wk							
<16.9	350/4598	15.0	385/4576	16.6	0.91 (0.78-1.05)			.14
≥16.9	259/4582	10.9	240/4594	10.1	1.08 (0.90-1.29)			.14
Geographic region								
Southeast	183/2484	14.2	193/2547	14.6	0.98 (0.80-1.20)		_	
Northeast	144/2528	11.4	151/2475	12.2	0.93 (0.74-1.17)		-	24
West	147/2139	13.3	135/2149	12.1	1.10 (0.87-1.39)			.34
Midwest	135/2030	12.9	146/2000	14.3	0.90 (0.71-1.13)			
Randomization in VITAL-	DEP trial							
Fish oil	335/4608	14.3	316/4563	13.5	1.05 (0.90-1.23)		_	
Fish oil placebo	274/4573	11.6	309/4609	13.1	0.89 (0.76-1.05)			.14
Nonprespecified and post I	noc outcome							
Body mass index <sup>g</sup>								
< 25	137/2914	9.0	161/2929	10.6	0.85 (0.68-1.06)			
25-<30	219/3628	11.8	228/3615	12.3	0.96 (0.80-1.16)		-	.06
≥30	231/2425	19.0	208/2408	17.1	1.11 (0.92-1.34)			-
	, 20		,00		(			

To convert 25-hydroxyvitamin D to nmol/L, multiply by 2.5. The analyses were not adjusted for multiple comparisons. MET indicates metabolic equivalent task; VITAL-DEP, Vitamin D and Omega-3 Trial-Depression Endpoint Prevention.

<sup>a</sup> Calculated using Cox regression models that were controlled for age, sex, and

fish oil group. For the subgroup analyses, the interactions were tested using

<sup>d</sup> Among the 1696 participants with a history of depression at baseline who were not receiving treatment within the past 2 years.

- <sup>e</sup> Includes Hispanic, Asian/Pacific Islander, Native American/Alaskan Native, and other or multiple or unspecified race/ethnicity.
- <sup>f</sup> Restricted to 800 IU/d or less from all sources combined (individual supplements and multivitamins).
  <sup>g</sup> Calculated as weight in kilograms divided by height in meters squared.
- <sup>b</sup> Sum of incidence and recurrence of depression or clinically relevant depressive symptoms.
- <sup>c</sup> Among the 16 657 participants without a history of depression at baseline.
- **478 JAMA** August 4, 2020 Volume 324, Number 5

multiplicative interaction terms.

(containing 800 IU/d of vitamin D<sub>3</sub>) vs placebo found no evidence that supplementation affected risk of major depressive disorder.<sup>9</sup> In addition, meta-analyses of gene variants<sup>24,25</sup> associated with serum 25-hydroxyvitamin D concentrations and depression risk in mendelian randomization studies showed no association. Thus, confounding likely played a major role in reported associations in observational studies, and other factors correlated with serum 25-hydroxyvitamin D levels may underlie apparent associations with depression risk.

Strengths of this study included: a large general populationderived national sample with high racial/ethnic diversity; a high-dose vitamin D<sub>3</sub> supplement taken daily; long duration of double-blind randomized treatment; high follow-up and adherence rates; covariate data for addressing key subgroups; availability of nutrient biomarkers; a local subcohort with inperson psychiatric examinations; and careful consideration of safety issues in a large-scale study. Furthermore, this study was innovative in conducting a test of universal prevention.

# Limitations

This study has several limitations. First, PHQ-8 scores were ascertained only annually, and self-reported mood and depression variables were of uncertain validity. However, misclassification based on self-report should not have differed between treatment groups, and validity checks supported case ascertainment (eTable 6 and eTable 12 in Supplement 2).

Second, baseline 25-hydroxyvitamin D levels were generally adequate, which limits the generalizability for universal prevention. Although substantial increases in 25hydroxyvitamin D were attained in the parent trial, the mean baseline 25-hydroxyvitamin D level was 30.8 ng/mL; this value

#### ARTICLE INFORMATION

Accepted for Publication: May 26, 2020. Author Affiliations: Department of Psychiatry, Massachusetts General Hospital and Harvard Medical School, Boston (Okereke, Mischoulon, Vyas); Channing Division of Network Medicine, Department of Medicine, Brigham and Women's Hospital and Harvard Medical School, Boston, Massachusetts (Okereke, Manson); Department of Epidemiology, Harvard T. H. Chan School of Public Health, Boston, Massachusetts (Okereke, Cook, Lee, Buring, Manson); Department of Psychiatry, UPMC and University of Pittsburgh School of Medicine, Pittsburgh, Pennsylvania (Reynolds); Department of Psychiatry, VA Boston Healthcare System, Brockton, Massachusetts (Chang); Division of Preventive Medicine, Department of Medicine, Brigham and Women's Hospital and Harvard Medical School, Boston, Massachusetts (Cook, Weinberg, Bubes, Copeland, Friedenberg, Lee, Buring, Manson).

Author Contributions: Dr Okereke had full access to all of the data in the study and takes responsibility for the integrity of the data and the accuracy of the data analysis. *Concept and design*: Okereke, Reynolds, Mischoulon, Chang, Cook, Manson. *Acquisition, analysis, or interpretation of data*: All authors. *Drafting of the manuscript*: Okereke. *Critical revision of the manuscript for important* 

Critical revision of the manuscript for important intellectual content: All authors.

Statistical analysis: Okereke, Vyas, Cook, Bubes. Obtained funding: Okereke, Buring, Manson. Administrative, technical, or material support: Vyas, Weinberg, Copeland, Friedenberg. Supervision: Okereke, Reynolds, Mischoulon, Chang, Cook, Lee, Buring, Manson. Conflict of Interest Disclosures: Dr Okereke reported receiving royalties from Springer Publishing for a book on late-life depression prevention. Dr Reynolds reported receiving payment from the American Association of Geriatric Psychiatry as editor-in-chief of the American Journal of Geriatric Psychiatry; receiving royalty income for intellectual property as coinventor of the Pittsburgh Sleep Quality Index: and receiving honoraria from Merck. Dr Mischoulon reported receiving research support from Nordic Naturals; serving as an unpaid consultant to Pharmavite LLC and Gnosis USA; receiving honoraria for speaking from the Massachusetts General Hospital Psychiatry Academy, Peerpoint Medical Education Institute LLC, the Harvard University blog, and Blackmores; and receiveing royalties from Lippincott Williams & Wilkins for a book on natural medications for psychiatric disorders. Dr Chang reported receiving royalties from Up-to-Date. Dr Buring reported that her spouse is on the scientific advisory board of Pharmavite LLC; and receiving personal fees from Pharmavite. Dr Manson reported receiving grants from Mars Symbioscience. No other disclosures were reported.

is already at a threshold for extraskeletal health benefits, and so the ability to observe effects of vitamin  $D_3$  supplementation may have been attenuated.<sup>16</sup> Large-scale studies would be required to address the effects of high-dose, long-term vitamin  $D_3$  supplementation among those with nutrient deficiency. The use of alternative biochemical vitamin D measures may better address possible racial/ethnic variation.<sup>26</sup> Third, this study may have been underpowered to detect subgroup differences.

Fourth, by design, this study did not include all originally randomized parent trial participants; and although the treatment groups were balanced at baseline on all measured factors, there was less protection against potential confounding by unmeasured factors.

Fifth, due to eligibility requirements in the parent trial, results are not generalizable to children or younger adults. Sixth, the PHQ-8 score does not characterize suicidality so the effect of vitamin  $D_3$  on suicidality could not be determined. As expected, suicide was a rare event (3 suicide deaths).

## Conclusions

Among adults aged 50 years or older without clinically relevant depressive symptoms at baseline, treatment with vitamin  $D_3$  compared with placebo did not result in a statistically significant difference in the incidence and recurrence of depression or clinically relevant depressive symptoms or for change in mood scores over a median follow-up of 5.3 years. These findings do not support the use of vitamin  $D_3$  in adults to prevent depression.

> Funding/Support: Pharmavite LLC (vitamin D<sub>3</sub>) and Pronova BioPharma/BASF (Omacor fish oil) donated the study agents, matching placebos, and packaging in the form of calendar packs. VITAL-DEP was supported by grant RO1 MHO91448 from the National Institute of Mental Health. VITAL was supported by grants UO1 CA138962 and RO1 CA138962 from the National Cancer Institute, the National Heart, Lung, and Blood Institute, the Office of Dietary Supplements, the National Institute of Neurological Disorders and Stroke, and the National Center for Complementary and Integrative Health. The VITAL ancillary studies and the Clinical and Translational Science Center component were supported by grants DK088078 and RO1 DKO88762 from the National Institute of Diabetes and Digestive and Kidney Diseases, grants R01 HL101932 and R01 HL102122 from the National Heart, Lung, and Blood Institute, grant RO1 AG036755 from the National Institute on Aging, grants RO1 AR059086 and RO1 AR060574 from the National Institute of Arthritis and Musculoskeletal and Skin Diseases, and grant RO1 MH091448 from the National Institute of Mental Health. Dr Revnolds' participation also received support from grant P30 MH090333 from the National Institute of Mental Health and funding from the University of Pittsburgh Medical Center Endowment in Geriatric Psychiatry Role of the Funder/Sponsor: The funders/ sponsors had no role in the design and conduct of the study; collection, management, analysis, and

Research Original Investigation

interpretation of the data; preparation, review, or approval of the manuscript; and decision to submit the manuscript for publication.

Meeting Presentation: Portions of this study were presented at the North American Menopause Society 2019 Annual Meeting; September 26, 2019; Chicago, Illinois.

Data Sharing Statement: See Supplement 3. Additional Contributions: We acknowledge the invaluable contributions and dedication of the 25 871 participants in VITAL and the entire staff of the VITAL trial. Voting members of the data and safety monitoring board for VITAL and the ancillary studies, including VITAL-DEP, included: Lawrence S. Cohen, MD, Theodore Colton, ScD, Mark A. Espeland, PhD, Craig Henderson, MD, Alice H. Lichtenstein, ScD, Rebecca A. Silliman, MD, PhD, and Nanette Wenger, MD (chair). The ex-officio members included: Josephine Boyington, PhD, MPH, Rebecca Costello, PhD, Cindy Davis, PhD, Peter Greenwald, MD, Gabriela Riscuta, MD, and Harold Seifried, PhD.

#### REFERENCES

1. Mathers CD, Loncar D. Projections of global mortality and burden of disease from 2002 to 2030. *PLoS Med*. 2006;3(11):e442. doi:10.1371/journal.pmed.0030442

2. Unützer J, Simon G, Belin TR, Datt M, Katon W, Patrick D. Care for depression in HMO patients aged 65 and older. *J Am Geriatr Soc.* 2000;48(8):871-878. doi:10.1111/j.1532-5415.2000.tb06882.x

3. Beekman AT, Geerlings SW, Deeg DJ, et al. The natural history of late-life depression: a 6-year prospective study in the community. *Arch Gen Psychiatry*. 2002;59(7):605-611. doi:10.1001/archpsyc.59.7.605

4. Reynolds CF III, Cuijpers P, Patel V, et al. Early intervention to reduce the global health and economic burden of major depression in older adults. *Annu Rev Public Health*. 2012;33:123-135. doi:10.1146/annurev-publhealth-031811-124544

 Li H, Sun D, Wang A, et al. Serum
 25-hydroxyvitamin D levels and depression in older adults: a dose-response meta-analysis of prospective cohort studies. *Am J Geriatr Psychiatry*.
 2019;27(11):1192-1202. doi:10.1016/j.jagp.2019.05.022

6. Stewart AE, Roecklein KA, Tanner S, Kimlin MG. Possible contributions of skin pigmentation and vitamin D in a polyfactorial model of seasonal affective disorder. *Med Hypotheses*. 2014;83(5): 517-525. doi:10.1016/j.mehy.2014.09.010

**7**. Dumville JC, Miles JN, Porthouse J, Cockayne S, Saxon L, King C. Can vitamin D supplementation

prevent winter-time blues? a randomised trial among older women. *J Nutr Health Aging*. 2006;10 (2):151-153.

8. Committee on Prevention of Mental Disorders; Institute of Medicine. *Reducing Risks for Mental Disorders: Frontiers for Preventive Intervention Research*. National Academy Press; 1994.

**9**. Bot M, Brouwer IA, Roca M, et al; MooDFOOD Prevention Trial Investigators. Effect of multinutrient supplementation and food-related behavioral activation therapy on prevention of major depressive disorder among overweight or obese adults with subsyndromal depressive symptoms: the MooDFOOD randomized clinical trial. JAMA. 2019;321(9):858-868. doi:10.1001/ jama.2019.0556

**10**. de Koning EJ, Lips P, Penninx BWJH, et al. Vitamin D supplementation for the prevention of depression and poor physical function in older persons: the D-Vitaal study, a randomized clinical trial. *Am J Clin Nutr*. 2019;110(5):1119-1130. doi:10. 1093/ajcn/nqz141

**11**. Okereke OI, Singh A. The role of vitamin D in the prevention of late-life depression. *J Affect Disord*. 2016;198:1-14. doi:10.1016/j.jad.2016.03.022

**12.** Jorde R, Kubiak J. No improvement in depressive symptoms by vitamin D supplementation: results from a randomised controlled trial. *J Nutr Sci.* 2018;7:e30. doi:10.1017/ jns.2018.19

 Jorde R, Sneve M, Figenschau Y, Svartberg J, Waterloo K. Effects of vitamin D supplementation on symptoms of depression in overweight and obese subjects: randomized double blind trial. *J Intern Med*. 2008;264(6):599-609. doi:10.1111/j. 1365-2796.2008.02008.x

**14**. Cuijpers P. Examining the effects of prevention programs on the incidence of new cases of mental disorders: the lack of statistical power. *Am J Psychiatry*. 2003;160(8):1385-1391. doi:10.1176/appi. ajp.160.8.1385

**15.** Okereke OI, Reynolds CF III, Mischoulon D, et al. The VITamin D and OmegA-3 TriaL-Depression Endpoint Prevention (VITAL-DEP): rationale and design of a large-scale ancillary study evaluating vitamin D and marine omega-3 fatty acid supplements for prevention of late-life depression. *Contemp Clin Trials*. 2018;68:133-145. doi:10.1016/j. cct.2018.02.017

**16**. Manson JE, Cook NR, Lee IM, et al; VITAL Research Group. Vitamin D supplements and

prevention of cancer and cardiovascular disease. N Engl J Med. 2019;380(1):33-44. doi:10.1056/ NEJMoa1809944

17. Kroenke K, Strine TW, Spitzer RL, Williams JB, Berry JT, Mokdad AH. The PHQ-8 as a measure of current depression in the general population. *J Affect Disord*. 2009;114(1-3):163-173. doi:10.1016/j. jad.2008.06.026

**18**. Luijendijk HJ, van den Berg JF, Dekker MJ, et al. Incidence and recurrence of late-life depression. *Arch Gen Psychiatry*. 2008;65(12):1394-1401. doi: 10.1001/archpsyc.65.12.1394

**19**. Fitzmaurice GM, Laird NM, Ware JH. Modelling the mean: analyzing response profiles. In: Fitzmaurice GM, Laird NM, Ware JH, eds. *Applied Longitudinal Analysis*. John Wiley & Sons; 2004: 103-139.

**20**. Pan A, Sun Q, Czernichow S, et al. Bidirectional association between depression and obesity in middle-aged and older women. *Int J Obes (Lond)*. 2012;36(4):595-602. doi:10.1038/ijo.2011.111

**21**. Drincic AT, Armas LA, Van Diest EE, Heaney RP. Volumetric dilution, rather than sequestration best explains the low vitamin D status of obesity. *Obesity* (*Silver Spring*). 2012;20(7):1444-1448. doi:10.1038/ oby.2011.404

**22**. Fine JP, Gray RJ. A proportional hazards model for the subdistribution of a competing risk. *J Am Stat Assoc.* 1999;94(446):496-509. doi:10.1080/01621459.1999.10474144

**23**. Sanders KM, Stuart AL, Williamson EJ, et al. Annual high-dose vitamin D<sub>3</sub> and mental well-being: randomised controlled trial. *Br J Psychiatry*. 2011;198(5):357-364. doi:10.1192/bjp.bp. 110.087544

24. Libuda L, Laabs BH, Ludwig C, et al. Vitamin D and the risk of depression: a causal relationship? findings from a mendelian randomization study. *Nutrients*. 2019;11(5):E1085. doi:10.3390/nu11051085

**25.** Milaneschi Y, Peyrot WJ, Nivard MG, Mbarek H, Boomsma DI, W J H Penninx B. A role for vitamin D and omega-3 fatty acids in major depression? an exploration using genomics. *Transl Psychiatry*. 2019;9(1):219. doi:10.1038/s41398-019-0554-y

**26.** Kim SM, Lutsey PL, Michos ED. Vitamin D and cardiovascular disease: can novel measures of vitamin D status improve risk prediction and address the vitamin D racial paradox? *Curr Cardiovasc Risk Rep.* 2017;11(1):3. doi:10.1007/s12170-017-0528-7